



THE UNITY HOME SYSTEM

The newest addition to the Studio Collection, the Unity Home System combines the three most popular stand-alone systems in the industry – multiroom audio, intercom, and camera – to give users one integrated home system that's easily controlled via a powerful graphical user interface.

Unity is designed to be easy to install. It utilizes RJ45 connections and requires no programming – but allows for maximum personalization – giving you a powerful upgrade that your customers won't be able to live without.



THE INTEGRATION MODULE

The Heart of the Unity Home System

The Integration Module acts as the heart and brain of Unity by replacing the many modules needed in the past to offer truly integrated home systems. And, as with all On-Q products, the installation of a Unity Home System is plug-and-play. The Integration Module requires absolutely no programming while allowing a robust set of personalization options. It is also able to receive software updates that will enhance the user experience and increase profit opportunities for the installer.



THE USER INTERFACE

A Tangible View of the Unity Home System


The user interface provides a homeowner window into the Unity Home System. The primary interface is the 7" LCD Console. This interface offers the most functionality, as it is able to act as an intercom unit, allows viewing of all connected cameras, and gives the user full control of the audio throughout the home. It also enables the ability to leave a message for any intercom unit on the system.

Any TV can also be converted into an interface using the TV Display Interface. This decorator-style, single-gang device wires back to the Integration Module and into the TV, providing the ability to view cameras and control audio throughout the home.






Home Systems Remote and can be programmed at the interface or through the easy-to-use web set-up function.



MUSIC

The Unity Home System gives the user ultimate control over the music in their home. When a multiroom audio system is incorporated into the Unity Home System, users are able to name the zones and sources of audio, as well as create audio scenes using those names.

After all of the sources and rooms have been named, creating a scene will allow users to group them throughout the home with pre-set conditions that create a continuous flow of music at the touch of a button. This allows the user to hit the "Party" scene and automatically turn on the CD player to play music on the main living floor at 35 percent volume and the deck at 50 percent volume. The Unity Home System can be programmed for up to eight audio scenes.






There are several audio zone options with the Unity Home System:

Four zones with a Single Source Distribution Module

Eight zones with a Four-Source, Eight-Zone Distribution Module

16 zones with the lyriQ Zone Expander with Integration



INTERCOM

A Unity Home System increases the lines of communication throughout the home. Selective Call Intercom units connected to the Unity Home System can be named for the appropriate user (e.g., Billy's Room), units can be grouped together, and messages can be left on individual units, much like voicemail for each room in the house.

Each 7" LCD Console in the Unity Home System also acts as an intercom unit. Even without any Selective Call units or modules, when connected directly to the Integration Module, two LCD Consoles will function as Selective Call Room Units. In addition, up to four Selective Call Video Door Units can be included in the system, and cameras can be associated with any intercom unit.






Options for intercom systems include:

LCD Console to LCD Console communication

Expand to up to 32 intercom units with a Selective Call Intercom Module

Up to four Selective Call Video Door Units



CAMERA

With the ability to view up to six cameras, users will get a sense of security from their Unity Home System. Camera locations can be viewed individually or users can opt to set the cameras to sequence on the interface in varying amounts of time.





THE UNITY HOME SYSTEM

Welcome your customers home with a new kind of home system - a system that includes audio, intercom, and cameras all installed simply with Cat 5 cable, and easily controlled using an attractive, intuitive interface.

The best of On-Q solutions rolled into one system. Welcome to a new way to sell home systems – The Unity Home System.